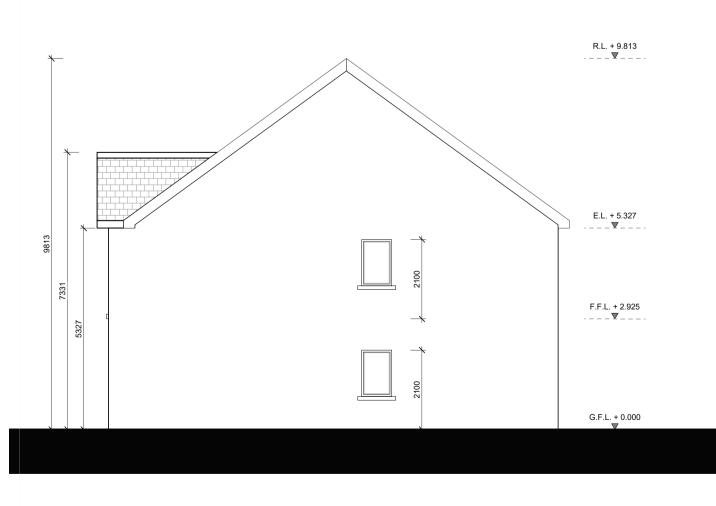




FRONT ELEVATION 1:100 @ A1







SIDE ELEVATION 1:100 @ A1

ENTRANCE HALL G.F.L. + 0.000 08 SECTION A-A 1:100 @ A1

BEDROOM 03





REAR ELEVATION

1:100 @ A1


05

R.L. + 9.813

E.L. + 5.327

F.F.L. + 2.925





ALL DRAWING	DESIGN STAGE 3S ARE FOR DISCUSSIO SED FOR ANY OTHER PI		DRAWINGS ARE
PLANNING STAGE ALL DRAWINGS ARE FOR PLANNING APPLICATION PURPOSES ONLY. DRAWINGS ARE NOT TO BE USED FOR ANY OTHER PURPOSE. ANY CHANGES MADE TO THESE DRAWINGS ARE SUBJECT TO IMMEDIATE			
APPROVAL BY BRIAN DUNLOP ARCHITECTS. ANY CHANGES TO THESE DRAWINGS MAY HAVE PLANNING IMPLICATIONS. FIGURED DIMENSIONS ONLY TO BE USED FROM THIS DRAWING.			
CONSTRUCTION STAGE ALL DRAWINGS ARE FOR CONSTRUCTION PURPOSES ONLY. DRAWINGS ARE NOT TO BE USED FOR ANY OTHER PURPOSE. DRAWINGS TO BE CHECKED ON SITE BY THE CONTRACTOR PRIOR TO COMMENCEMENT OF ANY WORK. BRIAN DUNLOP ARCHITECTS TO BE INFORMED OF ANY DISCREPANCIES IMMEDIATELY. FIGURED DIMENSIONS ONLY TO BE USED			
DISCREPANCIES IMMEDIATELY. FIGURED DIMENSIONS ONLY TO BE USED FROM THIS DRAWING.			
HOUSE TYPE D-D1 -			
3 BED TERRACE			
H	OUSE TYPE D-D UNIT	1 - 3 BED TER LEVELS	RACE
Units	Ground Floor Level	Eaves Level	Ridge Level
78-80 Units 100-102	12.000 16.800	17.327 22.127	21.813 26.613
Units 221-223	16.900	22.227	26.713
HOUSE TYPE D-D1 - 3 BED TERRACE			
Unit 78 - 80			
Unit 100 - 102		~	
Unit 221 - 223			
HOUSE TYPE D-D1 - 3 BED TERRACE			
BUILDING FINISHES NOTES:			
PITCHED ROOFS TO BE FINISHED IN BLUE / BLACK SLATE OR EQUAL APPROVED WITH COLOURED PVC FASCIA AND SOFFITS TO MATCH.			
ALL RAINWATER GOODS TO BE RAL COLOURED PVC TO LATER SELECTED COLOUR. HALF ROUND AND			
CIRCULAR PROFILE THROUGHOUT. EXTERNAL WALLS TO BE A SMOOTH PLASTER FINISH			
& SELECTED BRICK FINISH WHERE SHOWN. ALL WINDOWS TO BE U-PVC WITH CONCRETE CILLS			
TO PLASTERED WALLS. CILLS AND SURROUNDS TO WINDOWS IN BRICK WALLS TO BE LATER SELECTED STONE.			
FRONT ENTRANCE DOORS TO BE OF HARDWOOD CONSTRUCTION TO LATER SELECTED DETAIL AND			
COLOUR.			
NOTES:			
REFER TO SUSTAINABLE HOUSING QUALITY ASSESSMENT DOCUMENT FOR ACCOMMODATION			
ASSESSMENT. DRAWING TO BE READ IN CONJUNCTION WITH ALL OTHER DRAWINGS AND DOCUMENTS BY BRIAN			
DUNLOP	DRAWINGS AND ARCHITECTS A REGISTER.		
I			
A ISSI	UED FOR SHD APPI	LICATION	AUG 2021
REV. NOT			DATE
CLIENT: TORCA DEVELOPMENTS			
DEVELOPMENT: HOUSING DEVELOPMENT			
LOCATION:			
CARLEYS BRIDGE, ENNISCORTHY, Co. WEXFORD			
DRAWING TITLE: HOUSE TYPE D-D1 - FLOOR PLANS, ELEVATIONS & SECTIONS			
brian dunlop architects			
Address: 15 Patrick Street, Kilkenny			
Telephone: 056 7813015 E-Mail info@bdarchitects.ie Website: www.briandunloparchitects.com			
	PLANNING DRAWINGS		
nqa	Job No.		68 68-P-115
ISO 900 Registered Quality Manageme	Date	Al	JGUST 2021 ARIES @ A1
PRACTICE ACCREDITED CONSERVATI	Drawn E	3y J.I	KELLY
G3 RIAL	Checked	-,	
THIS DRAWIN REPRODUCEI	LOP ARCHITECTS. IG AND THE DESIGN THE D, DISTRIBUTED OR US	ED FOR ANY PURPO	
	NSENT OF BRIAN DUNLO		